### **Product**

- Composed® shower or bath mixer only 40mm
- Composed® shower and bath mixer with diverter 40mm

**Kohler Code** 77925A\* 77922A-CP\*

# **Included Components**

- In wall valve
- Trim kit

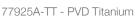
#### **Features**

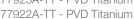
- Diverter version allows water to be delivered through a bath spout or shower
- Polished Chrome or PVD Titanium finish
- Metal construction
- Ceramic disc cartridge
- Suitable for mains pressure
- KOHLER finishes resist tarnishing and corrosion

Finish Options (Colour swatches indicative only)



77925A-CP - Polished Chrome 77922A-CP - Polished Chrome



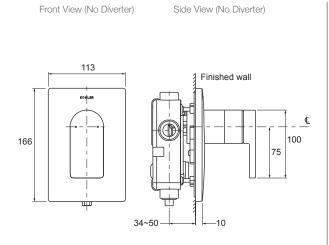


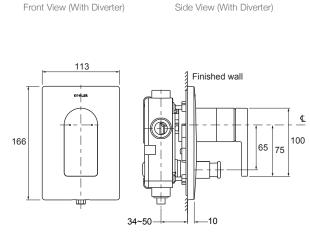


#### **Related Products**

- Composed accessories
- Composed tapware

## **Technical Details**





# **Installation Notes:**

- Rc 1/2" female inlets.
- Optimum working pressure 300-500 kPa.
- Maximum hydrostatic pressure 800kPa. (This pressure may be exceeded only under test conditions).
- Maximum temperature 80°C.
- Where normal working pressure exceeds the maximum, pressure limiting valves should be installed.
- For optimum installation it is important that the valve is installed plumb on both horizontal and vertical planes.
- Inline filters should be used to protect tapware from debris that may be present within the plumbing.

